## Bluewater Gear

# Reducing oil waste

ost cruisers I know

Bypass oil filtration supercleans engine lubricant

by Dave McCampbell

dutifully change their mineral engine oil every 100 to 150 engine hours as per the manufacturer's recommendations. A few have told me that they stretch that out to as much as 250 hours, especially if they have more modern engines. These relatively frequent changes can involve a lot of oil if the engine — like my old 60-hp Perkins 4154 on my previous boat — holds about eight quarts. If you happen to own a big diesel-powered truck, you could be using much more than that in a year's time. And just imagine what a whole fleet of trucks or boats would use!

Changing oil on a boat's diesel engine can be a timeconsuming, messy job. In order to simplify matters, I have fitted a brass nipple and hose to the bottom of the oil sump on my current Yanmar engines so that I can draw all the used oil out easily with a hand pump when necessary. The standard Yanmar method is to draw it out through the dipstick hole. Now that is really a pain in the neck, and a laborious process. And in an aft-angled engine, it doesn't get to all the oil in the bottom of the sump. Some use a small 12-volt pump or a relatively expensive commercial setup with an Integral pump and dump bucket. Personally, I prefer the simplicity of using a small manual pump, but then again I only have two and a half liters to remove from each of my small Yanmar engines.

Then there is the problem of where to dispose of the used oil. In the U.S. it is not much of a problem, as many service stations will take it. But overseas



in Third World countries, few places have a proper oil disposal method, and it can be difficult to dispose of it responsibly. Sometimes island locals burn it or otherwise use the oil for various purposes. Also, suitable lube oil for diesel engines is not available everywhere overseas, and it's often expensive.

#### **Major concerns**

There are several things we need to be concerned about with the lubrication oil in our diesel engines. This includes:

- 1. Small solid contaminants, wear particles, dirt, etc., especially those in the 5- to 15-micron range, cause internal abrasion and wear mostly during engine start-up.
  - 2. Soot, sludge, oxide insolu-

bles and glycol compounds create deposit formation, leading to more wear and combustion inefficiency.

- 3. Water contamination allows the formation of acids that can corrode metals.
- 4. Oil lubricity, even with synthetics, degrades over time.
- 5. Fuel dilution degrades oil lubricity.
- 6. Important additives need periodic replenishment.

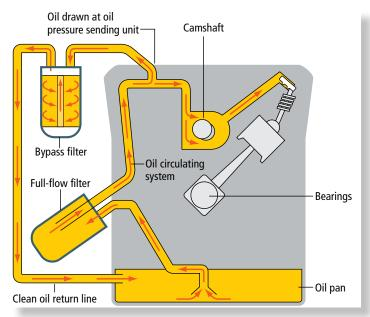
By changing all the oil as recommended, you cure most of the above issues for a short time. But what about the period between changes? The wear particles, much smaller than those even the best full-flow filter can remove, are still running around your engine. And any soot and water contamination is

Right, the tight spaces in a voyaging yacht's engine compartment can lead to messy oil changes. doing the same. No filter can remove fuels from oil, but this should not be a problem with a properly adjusted and tuned engine. Additives are replenished with an oil change or even by adding a small amount of new oil.

Regarding lubricity, this is from the independent Machinery Lubrication magazine: "There's an old saying that oil doesn't wear out; it just gets dirty. Although there is some validity to the idea that dirtier oil will 'age' quicker than clean oil, the engine oil will have a finite life. It will need to be changed eventually no matter how clean you keep it." But lubricity can certainly be improved over the long term by using synthetic oils.

However, there is another way to prevent most of these issues that is better for your engine while reducing

A bypass oil filter is used to clean engine oil using finer filter elements than would be possible in the standard filter. This results in cleaner oil and less wear on the engine.





## RELIABILITY AND MORE!



Engine Model Beta 14

Beta 16

Beta 20

Beta 25

Vessel Albin Vega Cape Dory 28 Catalina 30 Tartan 30 Catalina 30 Contessa 32 Island Packet 27 Pearson Vanguard Alberg 35 Morgan OI 33 Alberg 37 Pearson 35

Engine Model


Beta 43

Beta 50

Vessel Catalina 36 Sabre 38Mk1 Valiant 37 Westsail 32 Hinckley B40 Valiant 40 Bristol 41.1 Morgan 41 OI Morgan 45

Some of our installations

More than just a reliable engine...all of our new engines are equipped with a serpentine belt drive system for the alternator at no extra cost!



## What a concept! Engineered to be serviced easily

Marine engines using Kubota Diesels from 13.5 to 100 HP. Including Atomic 4 replacements and saildrive engines.

Quiet diesels with clean emissions that meet current EPA requirements. without the need for computer controlled common rail complexity.

#### BETA MARINE US Ltd.

PO Box 5, Minnesott Beach, NC 28510 877-227-2473 • 252-249-2473 • fax 252-249-0049 info@betamarinenc.com

www.betamarinenc.com

2019 OCEAN VOYAGER 13 the oil usage and expense.

It is known as bypass oil filtration. It involves taking about 5 to 10 percent of the oil at a time off on a separate bypass route to run through a very fine filter while the full-flow filter maintains full oil pressure with the rest of the oil passing through it. A bypass filter is capable of removing extremely small-sized particles from the oil by providing in-depth filtration through a densely packed filtering media. Bypass filtration can filter out particles of less than 1 micron, while the best full-flow filters generally filter at no less than about 10 microns, but often at 30 to 40 microns, in order to maintain full-flow oil pressure.

Diesel truck fleets have been using bypass oil filtration, synthetic oils and greatly extended oil change intervals for years at huge savings for their owners. Many companies, including Amsoil, Jackmaster, Gulf Coast, Frantz, Kleenoil, Triple R and others, sell bypass oil filtration units now. Many websites describe

in detail the process technology and how it has improved during the past 60 years. There is also a great deal of independent information regarding research and benefits on the Internet now, including this from *Machinery Lubrication* magazine: "In a case study performed by General Motors and published by the Society of Automotive Engineers (SAE), it was determined that engine service life could be extended eight times when 5-micron filtration is implemented versus the standard 40-micron filtration."

And this from Blackstone Labs, a well-regarded, independent oil testing lab: "Having run many tens of thousands of diesel engine oil samples, it is our opinion that a bypass oil filtration system is one of the most important factors in extending oil drains. We have analyzed oils which have been in service on diesel trucks for 240,000 miles and found nothing unusual in the analysis."

Personally, I have used synthetic oil with the U.S. Amsoil system (www.

amsoil.com) for about 20 years with the Perkins engine, and the Australian Jackmaster system (www.jackmasteroilfilters.com.au) for three years with my newer small Yanmars. Both would work well if you had easy access to commercial filters and synthetic oil. The Amsoil system uses a large filter housing with an expensive filter element that should be changed about every 500 hours, according to their engineers. Amsoil recommends use of their synthetic diesel oil and periodic laboratory oil analysis. Then you do a full oil change of the oil when the oil analysis indicates it is needed.

#### **Unusual filter materials**

With a new boat, I have switched to the Jackmaster system because I think it has several advantages for overseas cruisers. The Jackmaster filter housing will require inexpensive but very tightly wound toilet paper rolls, which have been proven to make fine filter media. Contrary to what you might think, paper does not break down in oil as

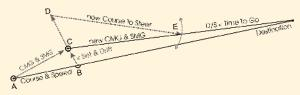
#### OCEAN ALMANAC

#### PILOTING & NAV

### Set & drift calculations

Current may slow a vessel, increase its speed and/or throw it off course. Here's a way to determine a course to steer (CTS) to compensate for current. You need four values: the desired course, the set (direction) of the current, the drift (speed) of the current and the boat's speed through the water.

tion (A) using navigation aids, visual bearings or electronics. Then proceed on your desired course for a specific time, plotting this course and distance on the chart (B, a DR position). Now determine your actual position (C) and compare it to B. The direction from B to C is the set of the current. The



Current set and drift may be taken from current charts or tables, or may be observed, but you will likely get the most accurate information by measuring it yourself. First, fix the vessel's posidistance in nautical miles between B and C, divided by the time in hours, will yield the drift. Thus, if the time between A and B is 0.2 hours (12 minutes), and the distance from B to C

is 0.3 nm, then the drift is 1.5 knots. In other words, a line plotted

between where you thought you were and where you actually are is the tidal current vector. Additionally, a line plotted from where you started to where you actually are, A to C, is a vector of your actual movement, indicating course over ground (COG) and speed over ground (SOG).

Now that you have plotted the set and drift, you're ready to determine what CTS will make good the desired COG. First plot a new desired course from your present position. Then extend the current vector for an hour to point D (this technique is known as the one-hour vector method). Then measure with dividers the distance your boat can travel in one hour from the latitude scale on the chart. Place one point of the dividers on D and

swing the other end until it intersects the desired course line. Mark that spot (E), and draw a line from D to E.

The direction D to E is your CTS. So D to E is the vector of your boat moving through the water for one hour, while C to D is the current moving your boat for one hour. The sum of the vectors, C to E, is the COG that your boat should actually move during that hour (unless the current changes!). Hence, the distance from C to E will be your boat's actual speed.

The value of using waypoints with a GPS is that the unit can then do this sort of calculation continuously, delivering updated CTS as conditions change. It's highly advisable to plot both these waypoints and connecting courses to better visualize where a route takes you and as a check against what you've input to the GPS.

14 OCEAN VOYAGER 2019

it would in water. It actually becomes stronger. The toilet paper rolls remove and store contaminants down to half a micron in size and also remove all water in the oil. It is recommended that you change the toilet paper rolls every 100 hours to keep contaminants out of the oil all the time. When you change the roll/filter, topping up the system with new oil to replace what was removed in the old element (a bit more than half a liter), sufficient new additives are added — especially with smaller-capacity engines — without a complete oil change. A very knowledgeable friend, who researched all the systems a few years ago, has been using the Jackmaster system for many years now. He recommends it as the best system for cruisers.

Installing any bypass oil filtration system takes some engine knowledge. The intake to the filter housing needs to come from a pressurized oil tap on the engine. Installing a "T" at the oil sensor fitting provides a good spot to attach a quarter-inch oil hose to the bottom of the filter housing. I used that on the Perkins, but on the Yanmars I found a small oil plug on the engine that provided a good option.

Then, the filtered oil needs a return to the engine sump. On the Perkins engine, there was a plug near the top of the oil sump that provided a good return spot. On the small Yanmars, I use a small hose fitting that fits snugly into the oil dipstick hole and is easily removable when I want to check the oil level. Of course this requires me always remembering to put it back when I'm done, a lesson I have learned by experience (several times!). Another option is to drill and place a hose fitting in the oil fill cap.

In summary, bypass oil filtration, while there is some upfront cost, provides significantly better oil filtration and saves considerable time, money and oil usage compared to standard oil changes. Using synthetic oil is even better for the engine. Not having to carry gallons of extra oil on board or dispose of it after use is an added benefit for cruisers. The technology is not new, has been well documented and is used by most large diesel fleets around the world. This even makes sense to

my oceanographer brain. And Sherry approves because she has more room for wine!

Dave McCampbell is a retired U.S. Naval diving and salvage officer with more than 40 years cruising and eight sailboats' worth of maintenance experience. He and his wife, Sherry, recently cruised the Philippines and Southeast Asia and earlier spent eight years crossing the Pacific. They sold Soggy Paws, their CSY 44 monohull of 19 years, and moved to the "enlightened side" in 2015, purchasing a St. Francis 44 catamaran, also named Soggy Paws.



## Liquid assets.

Beauty and durability — Epifanes coatings offer you both. Our long lasting varnish formulas let you craft brightwork that outshines and outlasts the rest. Our two-part Poly-urethane paints flow perfectly and apply easily with a roller-only application, resulting in superior abrasion protection and an unsurpassed mirror-like

finish. Look for Epifanes at your favorite marine store. And check out the "Why We Roll" video on our Facebook page.



AALSMEER, HOLLAND = THOMASTON, ME = MIDLAND, ONTARIO = ABERDEEN, HONG KONG 1-800-269-0961 = www.epifanes.com



2019 OCEAN VOYAGER 15